# Readers

Dear customers, your use of the broadcasting company speaker series. We would like to extend my heartfelt thanks to all of the Company manufactured products have been tested before, the commitment to keep its guality. Loud speakers broadcast Pan-for hotels, commercial buildings, supermarkets, schools, leisure and entertainment venues, is your ideal choice. For your installation, commissioning and use of this product, the installation please read this note.

# **Safety Tips**

- Please be sure to use the former reading detailed notes.
- Really pay attention to this manual and a safety with the important warning.
- Recommend that you keep this manual for future reference.

## Common warning signs and security

The manual shown warning signs and security is to prevent the improper operation due to personal injury arising from the loss of property, please read before using this product must understand that this manual security symbols and Warning to indicate fully aware of potential risks.



Such as the inappropriate use of staff will cause Warning injury, death and property damage.

## When installed loudspeakers

- Definitely will not be allowed to speakers and any exposure in the rain-wet or water, may be inconsistent with .or fire.
- Restricted by the provisions of the speakers on the voltage, such as the use of high voltage may cause electric shock or fire disaster. Is no pruning. distorted, or replacement of damaged wires.
- Avoid instability in the installation or set up speakers, such as shaking the table or flat surface, the speaker can avoid falling caused personal injury or property damage.
- Speakers will be installed in support of the speaker or the weight of a solid shelf. Speaker swap can be avoided caused personal injury or property damage.
- Wet hands must not be admitted into or plugs, may lead to electric shocks.
- The allocation of plugs, make sure that pull plugs, rather than pull wires. The use of a damaged power line of machinery may cause fire or electric shock.
- Mobile speaker, you plug the prior allocated. If the speaker and plugs may be moving together will cause fire or electric shock. For plugs, identified as pluas for arip.
- Will not be allowed to speakers on the vent cover. May cause internal heating caused by the fire.
- Avoid speakers installed in the humidity or dust, direct contact with the sun, from the near-electric, or smoke or steam, may cause fire or electric shock.

# itC

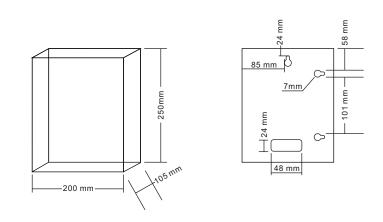
# Wall Mount Speaker



T-601L

# **OWNER'S MANUAL**

# Dimension

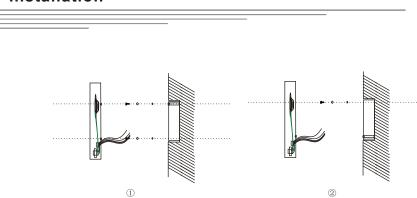


# Specifications

Model	T-601L
Power Taps@100V	0.75W/1.5W/3W/6W
Power Taps@70V	0.38W/0.75W/1.5W/3W
Impedance	Black:Com/13.3K $\Omega$ /6.7K $\Omega$ /3.3K $\Omega$ /1.7K $\Omega$
SPL(1W/1M)	92dB
Freq Response	100-16KHz
Dimensions	200×105×250 mm
Weight	1.9Kg


# T-601L





- Step 1: Open a hole on the wall which is more larger than bottom box and install the bottom box on the wall, the distance between the orientation hole of the bottom box is 101mm, fix up the bolt and hang the speaker to the oriention hole.
- Step 2: According to the distance of the orientaion hole of the back board of speaker, open the appropriate holes to fix up the bolts, and hang the speaker.
- Step 3: Fasten the speaker to the ceiling and finish the installetion.

# **Label Stickers**



T-601L